Permit-required Confined Space for General Industry 29 CFR 1910.146

Purpose and Application



Hazard Awareness



Hazard Awareness





Confined Space




Confined Space


















Elevator Pit



Dust Collector






Is this a Confined Space?






To Underground Tunnel



Two Options for Entering Confined Spaces:



Entry





Hmmmmmmm?






Entry (cont)



What is a "permit-required" confined space?





What is a "permit-required" confined space?




A confined space that has one or more of the following characteristics:

- -Flamm G/V >10% LFL
- -Comb. Dust > LEL
- -Oxygen Def < 19.5%
- -Oxy Enrichment > 23.5%
- > IDLH
- > PEL, acute


-Electrical

Permit-Required Confined Space Entry Procedure - examples



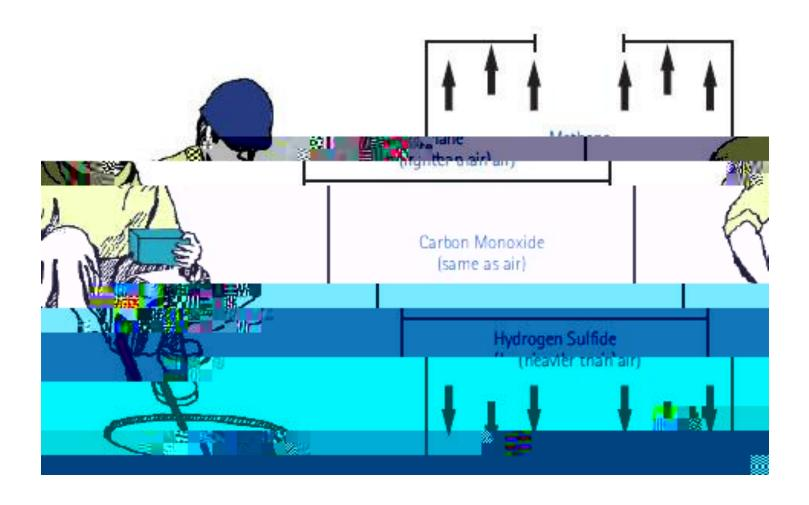


Test the Atmosphere






Confined Space Entry Equipment





Confined Space Entry Equipment







A confined space that does not contain or, with respect to atmospheric hazards, have the potential to contain any hazard capable of causing death or

Examples of Non-Permit Confined Spaces



So what does all this mean?

Entry





Pre- Entry Permit Completion



Pre-Entry Permit (cont.)

Permitted Confined Space Entry Permit



Duties: Entrant

Duties: Attendant

Duties: Attendant (cont.)

Duties: Supervisor



Questions



What happens after the entry is complete?



Entry Completion



Training



Review